

FROM THE MANAGER

Scott Gross, General Manager Mid-Dakota Rural Water System, Inc.



hate to say it, but this year is starting similar to last year. Hopefully this year will straighten out and treat us better. As of writing this article, Mid-Dakota already has 74 new hook-ups on the list. Growth is good, but also comes with a cost. As Mid-Dakota continues grow and increase our number of users, we also have added to our infrastructure to accommodate the demand. Over the last several years Mid-Dakota has been expanding the mainline pipeline with parallel pipe and an additional water tower, I'm happy to announce that contract has been completed and put into use. With the closing of that contract and the continuing growth of our system, Mid-Dakota and our engineering team are working on another expansion project. This project will focus on both the Water Treatment plant and Distribution system. Mid-Dakota has applied to be included on the State Water Plan to help fund improvements at the Water Treatment Plant to take the Backwash Recovery water away from the main filters and to build a separate filter to take care of this water recovery, and to fully populate the main filters to 100% capacity. In theory, this would increase water productivity by 3 to 5 million gallons per day which in turn will help meet the demands of water sales during peak months. Second part of this project is to expand and upgrade the distribution system. What I mean by that is to parallel segments of pipe throughout the distribution system to meet the demands from our additional growth. This project is just getting started and will have more to report as it progresses. This project is estimated to cost over \$40 million. As the old saying goes "Growth is Good, but expensive." Mid-Dakota is researching and evaluating cost vs gain, to make sure the right path is chosen.

I know I sound like a broken record, but I do believe the customer portal (to view your water usage) is working now. Please contact the Miller office for details on how to view. With the new year there are some changes in staff. Sandy Holt retired from Mid-Dakota December 31, 2021, if you see her around town wish her well in her well-deserved retirement. Steve Laird also announced his retirement. His last day will be March 11, 2022 and as of writing this article, Mid-Dakota is still working on a succession plan. All in all I believe this will be a very busy year at Mid-Dakota and an exciting one with all that is happening. Don't hesitate to call with any questions or concerns.



MISSION STATEMENT

Enhancing quality of life By providing high quality water And excellent service.

Quality On Tap

Mid-Dakota Rural Water System, Inc. 608 W. 14th St., P.O. Box 318 Miller, South Dakota 57362-0318

Office: 605-853-3159 · Fax: 605-853-3245
Office Hours: 8 a.m.-5 p.m., M-F
Email: office@mdrws.com
Website: www.mdrws.com

Rural Directors

Steve Robbennolt	District 1
Leslie Brown	District 2
Scott Oligmueller	District 3
Lennis Fagerhaug	District 4
Rick Benson	District 5

Municipal Directors

Dwight Gutzmer	At Large
Jim McGillvrey	At Large
Jeff McGirr	Huron
Darrell Raschke	Huron

Office Staff - Miller, SD

Scott Gross	General Manager
Connie Aymar	Financial Manage
Jamie Brueggeman	Office Administrator
Tammy Oligmueller	. Customer Accounts Specialist
Kristen Arthur	. Customer Accounts Specialist
Cameron Bohl	Membership Specialist

Operations Staff / Water Treatment - Pierre, SD

Bill	Sarringar	Wateı	r Treatment	Plant Mo	anager
Mil	ce Polak	Water	Treatment	Plant Sp	ecialist
Ste	ve Laird	Water	Treatment	Plant Sp	ecialist

Water Transmission & Distribution - Miller, SD

Lorin Johnson	Operations Manager
Calvin Kindle	
Scott Manning	
Michael Nicholson	Main Transmission Pipeline Specialist
Wayne Ruhnke	O & M Specialist
Paige Burggraff	O & M Specialist
Mike McCready	Small Systems Specialist
Deric Diede	Hookup Specialist
De∆nn Haraens	Customer & Legal Records Specialist

Pierre, SD

Shane Bothwell	Water Distribution Specialist
Ron Ramsey	Water Distribution Specialist
Scott Szuggar	Water Distribution Specialist
Randy Bauer	Electrical Specialist

Gettysburg, SD

Gary Tobin......Water Distribution Specialist

Wessington Springs, SD

Mark Gran Water Distribution Specialist

Huron, SD

Consultants

Bartlett & West Engineers

May, Adam, Gerdes & Thompson - Law Office

Endorf, Lurken, Olson & Co. - CPA

STATEMENT OF NON-DISCRIMINATION: In accordance with Federal civil rights law and U.S. Department of Agriculture (USDA) civil rights regulations and policies, the USDA, its Agencies, offices, and employees, and institutions participating in or administering USDA programs are prohibited from discriminating based on race, color, national origin, religion, sex, gender identity (including gender expression), sexual orientation, disability, age, marital status, family/parental status, income derived from a public assistance program, political beliefs, or reprisal or retaliation for prior civil rights activity, in any program or activity conducted or funded by USDA (not all bases apply to all programs). Remedies and complaint filing deadlines very by program or incident.

Persons with disabilities who require alternative means of communication for program information (e.g., Braille, large print, audiotape, American Sign Language, etc.) should contact the responsible Agency or USDA's TARGET Center at (202) 720-2600 (voice and TTY) or contact USDA through the Federal Relay Service at (800) 877-8339. Additionally, program information may be made available in languages other than English.

To file a program discrimination complaint, complete the USDA Program Discrimination Complaint Form, AD-3027, found online at http://www.ascr.usda.gov/complaint_filing_cust.html and at any USDA office or write a letter addressed to USDA and provide in the letter all of the information requested in the form. To request a copy of the complaint form, call (866) 632-9992. Submit your completed form or letter to USDA by:

(1) mail: U.S. Department of Agriculture, Office of the Assistant Secretary for Civil Rights, 1400 Independence Avenue, SW, Washington, D.C. 20250-9410; (2) fax: (202) 690-7442; or (3) email: program.intake@usda.gov. This institution is an equal opportunity provider.



DeAnn Hargens Receives Stofferhan Memorial Award

id-Dakota announced its first annual Mike Stofferahn Memorial Award recipient is DeAnn Hargens. Employees are nominated by their peers for this award. Water Treatment Plant Manager, Bill Sarringar, introduced Mike Stofferahn's daughter Paige and her mother Kelli as Mid-Dakota recognizes this award. Mike Stofferahn started work for Mid-Dakota Rural Water as an inspector in 1997 where he worked until the tragic automobile accident near Cottonwood Lake August 31, 2001. Sarringar discussed how Mike was one of those individuals that easily left an unforgettable impression on everyone he met. Mid-Dakota staff along with directors congratulated DeAnn Hargens for being the first recipient of this prestigious award.



Wayne Ruhnke, Paige Uher, Kelli Muck, DeAnn Hargens, Connie Aymar



Bill Sarringar presents the award



SANDRA HOLT RETIRES

After 23 years of working for Mid-Dakota, Sandra Holt has retired. Sandra worked as a Customer Account Specialist and was a familiar voice to many customers when they called in. She will be missed by her coworkers as well as her customers. She is excited for this next step in life and is ready to do some traveling. Sandy says, "Kindness is the easiest expression to give and receive! Treat others the way you would like to be treated and do it with a smile and sincerity!" Mid-Dakota wishes Sandra the very best for her retirement.

Five Things This Earth Day to Save Water



If you want to celebrate the Earth this year, don't forget to include water. More than 70 percent of the surface of our planet is water, but almost all of that is ocean water so full of salt, so we can't drink it! Because water is such a precious resource, we all need to do our part to save it. Here are five ways you can start saving water on Earth Day—and every day:

Stop the flow. Water doesn't need to be flowing while you are busy brushing your teeth, so why not turn it off and save a couple gallons? Also, be sure that the faucet is turned off tightly when you're done washing your hands...those drips become wasted gallons.



- **Lose the hose, reuse those drops.** If you don't drink all the water in your glass, use it to water houseplants or flowers in the garden. Leftover ice cubes can go right into small plant pots; as they slowly melt, they will give the roots just the water they need.
- **Scrap the rinse, scrape instead.** If you're cleaning up after meals, scrape food scraps into the trash before loading the dishwasher. Washing and rinsing dishes in the sink uses a lot more water than the dishwasher, but only run the washer when it's full.





- Take a shower instead of a soak. A shower uses less water than filling the bathtub; just don't stand under the spray for too long! If you shorten your shower by just a minute, it will save two gallons of water. Use less shampoo, so it doesn't take long to rinse.
- Don't use the toilet for trash. Used paper towels and **5.** tissues belong in the garbage. Only flush the three Ps—pee, poop, and (toilet) paper. When you use the toilet as a trash can, you waste anywhere from one gallon of water to three gallons or more!





For more information, fun activities, and even a game you can play while Water Sense you learn to save water, visit www.epa.gov/watersense/watersense-kids.



SPRING GARDEN PLANNING: Getting a Head Start

By Donna Rumbaugh | Extension Master Gardener

et on your marks, get set...GO! Whether you are an avid gardener or an aspiring new gardener, this is the time to get ready! While Mother Nature isn't quite ready for us to roll up our sleeves and start breaking ground yet, planning is the key to a successful garden.

The most important thing to remember when it comes to spring gardening is to not be in a hurry. It is easy to be lured into thinking spring has sprung, only to get blown away with a late spring blizzard or freezing temperatures. According to the Farmer's Almanac, the last spring frost for our area should be around May 3rd this year. As a general rule, Mother's Day kicks off the gardening season, but even then, it can be pushing it a little.

When planning your garden, there are many things to consider now to make gardening a joy, not a chore. First and foremost, location, location, location! If a garden is close to the house, the gardener can easily check the plant's progress and provide the needed care. Water is generally more accessible near houses or other buildings as well. But if the soil is poor, drainage is inadequate, or there is too much shade, then look elsewhere.

Vegetables require regular watering, so a water source is very important. Most vegetables will need an inch or more of water a week. Inconsistent watering causes produce to crack and develop diseases. The water source should be convenient, or it will be challenging to water as often as needed and gardeners will become discouraged. If you are far from a water source, consider a drip system fed by a water tank. Not all water in South Dakota is suitable for irrigation. Artesian water is often higher in salts or sodium and may not be usable.

If space is limited, consider placing plants that require a small amount of room near the house, and put those requiring larger space where more room is available. "Pretty"

vegetables can be mixed into flower beds. Vining plants such as cucumbers can be trellised against a wall, and most bush types of vegetables can be grown in a container.

Next, let's think about the amount of sun that touches the ground throughout the day. Most vegetables need at least six to eight hours of full sunlight a day. Less light will cause your plants to grow tall and leggy. You will get leaves, but little produce. Leafy vegetables such as lettuce may be grown in shadier areas during the hottest part of the summer, as they prefer a cooler environment.

The wind is another consideration, especially here on the upper plains. If your garden is in an exposed area, consider providing some sort of windbreak. Trees and shrubs are effective, but if they are too close to the garden, they can compete for soil moisture and nutrients, and shade the garden. Tilling too close to trees or shrubs can result in rapid regrowth from the roots and cause headaches down the road. Also, keep your garden away from black walnut trees, as the roots produce a substance that will harm tomatoes and other garden plants. If trees are not an option, think outside the box. Plant three to four rows of sweet corn or sunflowers on the windward side of the garden. Snow fences can be strategically placed to block wind, or planting Sorghum-sudangrass adds interest to the garden area.

Look for spots that have fertile soil that is workable and easy to dig at least eight inches deep. The soil should be well-drained. Avoid spots that have a history of flooding, as floodwaters can carry pathogens or chemicals that can contaminate the plants and make them unsafe to eat. Test your drainage by digging eight to 10 inches deep and filling it with water. If, after 12 hours, there is any water left in the hole, choose a different site, or consider building raised beds.

So, when you are feeling that itch to get outside and get started, just take a stroll around your yard, and keep these factors in mind while envisioning the location best suited for producing your fall harvest.



Managing Stormwater

By John McMaine, PhD

Intil there is a flood, stormwater is not often at the forefront of people's mind. When a flood comes, it is often too late to react which leads to infrastructure damage or even loss of life.

Any rain drop that falls on the ground can do one of four things - run off the ground surface, go into the ground (infiltration), return to the atmosphere (evapotranspiration), or be stored on the ground surface or in soil. Most natural landscapes are primarily infiltration dominated systems but developed areas are runoff dominated systems. Any impervious surface generates significantly more runoff and less infiltration than most pervious surfaces. Impervious surfaces could include driveways, parking lots, roofs, or sidewalks. Around 55% of precipitation in a highly urbanized area with 75-100% impervious surfaces becomes runoff and only 10% is infiltrated into the ground. In comparison, only 10% of precipitation in an undeveloped area (0-10% impervious surface) becomes runoff. This dramatic change in hydrology increases risks of localized and downstream flooding and erosion.

Storm sewers have been used to manage excess localized flooding but because storm sewers do not reduce the peak flow (highest rate of runoff) and total volume (total amount of runoff from a storm), flood and erosion risk just gets shifted downstream. Detention basins are part of the second iteration of stormwater management and were introduced to control peak flow during storm events.

Detention basins function by holding and storing water and releasing it through a controlled outlet like an orifice or a weir. While detention basins effectively reduce peak flow they do not reduce overall flow volume that is produced from impervious area. Excess volume can still lead to downstream flooding and erosion.


Green stormwater infrastructure or low impact development (LID) is a stormwater management philosophy that manages both peak flow as well as total flow volume. LID practices include rain gardens or bioretention, rainwater harvesting, permeable pavement, green roofs, and disconnection of impervious surfaces. While these practices are commonly part of the built environment across many cities in coastal states and some midsize and large cities in the Midwest, LID is not common in South Dakota. LID can be implemented by a homeowner or a municipality.

Rainwater harvesting (RWH) can be done at a small or large scale and can reduce potable (drinking water quality) water use as well as reduce peak flow and flow volume. RWH can be as simple as a 50 gallon rain barrel for watering flowers or as large and complex as a 10,000 gallon cistern with filtration that is used to flush toilets and wash vehicles in a commercial or industrial setting. For homeowners, a rain barrel is a great way to keep roof runoff from heading downstream and use that water as a resource. While it may not seem like much runoff is generated from a roof, it takes just 0.6 inches of rain on a 1,000 ft2 to fill a 50 gallon rain barrel. The average rainfall in eastern South Dakota (around 25 inches) would produce almost 2,100 gallons of

runoff from a 1,000 ft2 roof each year which would fill about 70 bathtubs!

Another practice that can be implemented by a homeowner is a rain garden. Rain gardens come in many shapes and sizes and can be made to look like a typical flower bed that can catch and store water. Instead of mounding a flower bed or having the flower bed even with the ground surface, a rain garden is dug out to be a little lower than the surrounding landscape. This allows water to pond for 24 to 48 hours and seep into the ground or return to the atmosphere through evapotranspiration (evapotranspiration is a combination of evaporation, water returning to the atmosphere due to the sun's energy, and transpiration, water returning to the atmosphere through plants). A rain garden is an attractive landscape feature that can also improve downstream water quality and reduce downstream flooding by reducing peak flows and flow volume. An easy rule of thumb for design is to make the rain garden about 10 times smaller than the area draining into it. For a 1,000 ft2 roof, a rain garden could be about 100 ft2 or 10 ft by 10 ft. This relatively small footprint allows rain gardens to be added to yards without inconveniencing the homeowner. One caveat is to stay 10-15 feet away from a building foundation so infiltrating water does not cause foundation problems. Rain gardens should also not be built over a septic system since the extra water could overload the system. Plants should be chosen that can get their feet wet but also be able to withstand dry periods. Some common rain garden plants are rudbeckia (coneflower and black eyed susan), liatris (blazing star), heliopsis (false sunflower), salvia (sage), calamagrostis (reedgrass), heterolepis (prairie dropseed), and aquilegia (columbine). Since the deepest part of the rain garden will maintain water for a longer period of time and the upper parts for a shorter period of time, plants should be placed according to their ideal conditions.





Research and extension faculty in the Agricultural and Biosystems Engineering department and Landscape Architecture department at South Dakota State University have recently implemented several LID practices for demonstration and research. In partnership with the Brookings Boys and Girls Club, students and faculty built a bioretention cell (engineered rain garden) with an area of approximately 2,000 ft2. The bioretention cell collects runoff from about 20,000 ft2 large parking lot and part of a roof. A rainwater harvest cistern was also installed to collect rainwater from a community garden shelter roof. Collected water can then be used to water plants in the community garden. It is best to apply harvested rainwater as directly to the roots as possible and to not apply to root crops such as potatoes or carrots. Though the risk is very low, there is some chance of bacteria presence in the rainwater if there are bird droppings on the roof.

Are you interested in improving water quality and reducing downstream flooding? Consider implementing easy, attractive LID practices and encourage others to consider how they manage runoff. Rain barrels benefit the homeowner by reducing the amount of potable water that is used for landscaping while also limiting the amount of water that flows downstream. Rain gardens add both beauty and function to a landscape and can also provide pollinator habitat. Remember, we are all upstream of someone and everyone has a responsibility to be a good water neighbor and consider what we send downstream.

John McMaine, PhD is the Assistant Professor/Extension Specialist-Water Management Engineer at South Dakota State University in Brookings, SD.

REMEMBER WHEN...

Life Before Rural Water in South Dakota



Before Clay Rural Water, we had to buy water as our well water was too hard to use in the house.

When we first got married, we ran out of water and couldn't get anyone to deliver water because we weren't regular customers! We had a 3 day blizzard and I had to haul 5 gallon buckets from the well for basic needs.

Then my cousin and his wife from Detroit came to visit. They had no idea about water conservation and used all our water taking showers the first morning.

On the livestock side of things, I had pressure systems on both places so there wasn't much difference, but if I had well trouble it always seemed to be on the coldest day of the year. Did seem I had less pig scours after I went to Clay Rural Water.

Thankful for Clay Rural Water!

 John Haver, Former Director of Clay Rural Water System

or many years, our family used water from several shallow or artesian wells on our homestead. The wells were powered by windmills or had to be pumped by hand to get any water, which was a lot of work. These wells were not fit for our family to drink, so once a week we had to haul water from town. We had a 1,000 gallon tank on a trailer and as I remember, it cost our family about \$2.00 for this tank of water. The water was used sparingly, so it would last until the next trip to town. This was very difficult especially in the winter and bad weather. It was a blessing when our family finally received rural

Dale Waters, Retired Board
 Member of the Tripp County Water
 Users District

Before the advent of a rural water system in the area, water tanks in truck beds were a common sight on the roads around Winner, as northern residents drove to and from town hauling water for household use and

in some cases to water livestock. The southern half of Tripp County had easy and plentiful access to water for its use, while the residents of northern Tripp County historically had a lack of potable water and drilled deep artesian wells at a great expense. These wells which produced smelly, foul-tasting water were usable for livestock, but not potable for humans. Some residents collected rain water in ponds, cisterns and barrels. Whether they drilled wells or collected water, generally they had to supplement by hauling fresh water for household use. Winner offered a coin operated tap on the northeast side where folks could plunk in 25 cents for 250 gallons of fresh water to haul away. My family had three cisterns to keep full, one at our house, one at my parents who lived next door and the other at my brother's house which was five miles away. Because we had three cisterns to maintain, we kept a full tank on the truck and it seemed like we were always hauling water. Our life before the water system was a huge everyday family priority of conserving the water we needed. Once rural water arrived it raised the standard of living in rural areas to levels long enjoyed by residents of the system. Tripp County Water Users District is a prime example of the people's dedication to make rural water a

Excerpt from Ideal Pioneers:
 Memoirs of Martin F. Jorgensen Jr.

grew up on a dairy farm in rural South Dakota. My earliest memories without rural water were getting a glass of water from a 5-gallon water jug with a spigot. My parents would go to town and fill this jug with water whenever it started running low. Aesthetically this water was not very pleasing; the color was rusty (similar to the color in of the jug) and it tasted a little funny. It was however safe which was why we used it as our drinking water. Our well provided all the other water we used; showers, toilets, washing machine, ect.

When I was around 8 years old we got rural water. I don't remember it as being a big deal when I was a kid, but looking back I remember how the water was crystal clear and had a pleasing taste. I also remember when friends and family visited there were many that commented on how good the water was. Safe, aesthetically pleasing water is something that many people never think about, but it is a big deal and a blessing we should all be thankful for.

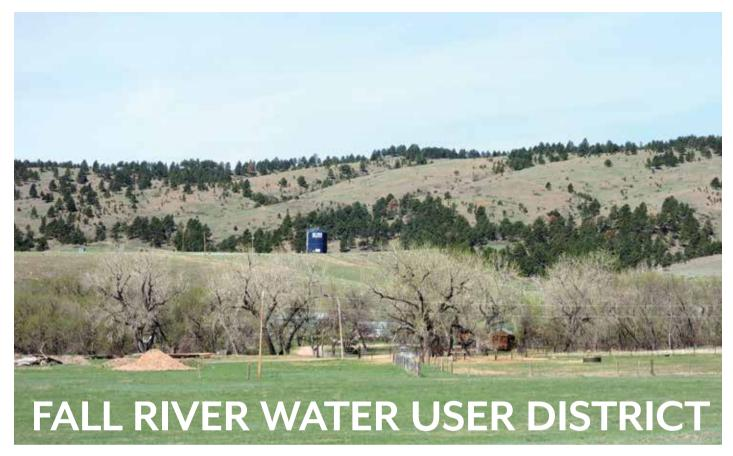
Steve Attema, South Dakota
 Association of Rural Water Systems

ow far have we come to live in rural South Dakota? In the past the only way to get water out of a pipe for a drink was to pump the water out of a cistern or fire up the well next to the cattle yard. The water that was pumped out of our well was so hard that you could walk on it in the summer as well as in the winter. Cistern water seemed to magically fall from the sky and filled the cement structure in the ground next to the house. At the time it sounded wonderful to use the free water that rolled off the roof. All you had to do was run it over some charcoal, and shazam! - we had water to use. No matter how little water we used in our daily life the cistern would run dry. Our rural community was fortunate to have two bulk water haulers that would bring a 1,200 gallon truckload of water to fill empty cisterns. I am not going to go into the difficulties of raising baby pigs or calves from the well water, or the challenges of hauling water in a steel tank in the winter.

How far have we come in rural South Dakota? If we remember to pay the bill on time, we have water to water our animals, wash our clothing, shower, and get a good drink of water almost 100% of the time we want. We are spoiled! I do not want to go back to the good old days.

Jeff Fossum, South Dakota
 Association of Rural Water Systems

SYSTEM SPOTLIGHT



all River Water Users District is located near the Southern Black Hills in the west half of Fall River County and the southwest portion of Custer County. The distribution system begins near the City of Hot Springs and follows Fall River east of town to the Cheyenne River where the line branches to the north and south. Water is delivered to the towns of Buffalo Gap and Oelrichs in bulk and 375 users between Buffalo Gap and the Nebraska State Line.

The system began the planning process in 1991 and began construction in 2000 with the assistance of Rural Development, State DENR, and community funding. The original system was designed around 115 hookups with a potential growth of 15%. Since 2000 the system has had several pump station upgrades and additional water mains installed to meet the growing demand. Most of the upgrades were made in 2009 through the availability of American Recovery & Reinvestment Act (ARRA) funding. Since the district was formed the board has sought an economical and reliable source for water and has worked together with the City of Hot Springs to meet the growing demand. The City has sold the district on average 100 million gallons a year the last few years.

In 2010 the district drilled a deep Madison Well which turned out to be a disappointment because of the large capital investment and low production of the well. In April of 2012 we received long awaited approval for a loan from Rural Development to drill another Deep Madison Well near Fall River and the City of Hot Springs. In April of 2013 the well was completed with capable production of 450 gallons per minute. The well was drilled to a depth near 3,500 feet and free flows around 200 gpm. Throughout the summer the free flow from the well was utilized to lessen the amount of water purchased from the city. The contracts have been let to install the well house and submersible pump and the district is excited to have the well fully on line by the end of 2013. The new well should cover 90% of the districts peak demand with the city retained as an additional source.

Fall River Water Users District is committed to providing quality drinking water at the lowest possible cost to the rural residents within our service area. The availability of quality water has made a positive economic impact in Fall River and Custer Counties. With the availability of water it has lessened the blows from drought to area ranchers the last few years and will continue to do so into the future.







Quality On Tap!

Fall River Water Users District

DIRECTORS:

Cam Seger - Chairman

Jeff Davidson - Vice-Chairman

Lesta Conger - Secretary

Matt Dunbar - Treasurer

Josh Rickenbach - Director

Carl Sanders – Director

STAFF:

Keith Neugebauer – General Manager

Mark Siebenthal – Operator

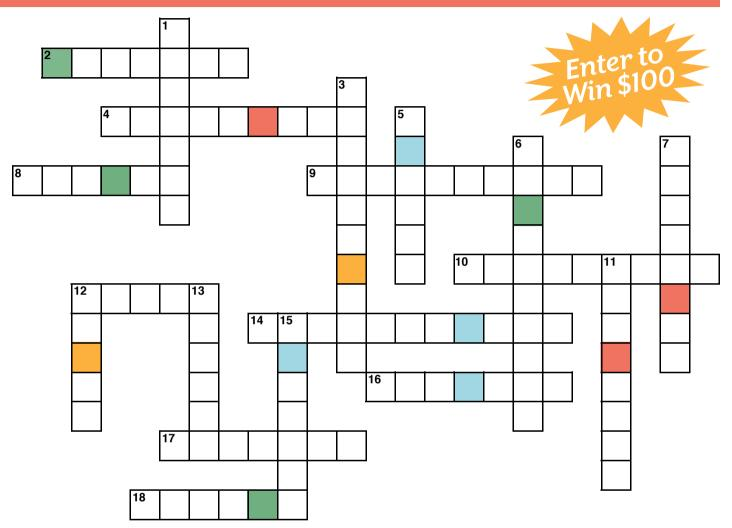
Misti Cantrell – Office Assistant

STATISTICS:

Hookups – 297
Miles of Pipeline – 300
Water Source – City of Hot Springs
Counties Served – Fall River
Towns Served Individual – Oral and
Smithwick
Towns Served Bulk – Oelrichs

RURALWATERCROSSWORD & WORD SCRAMBLE CONTEST

GARDENING



ACROSS

- 2. Gardener's chore
- 4. Cabbage, carrots or beans
- 8. Where the dirty work is done
- 9. Sweet fleshy red fruit
- 10. Big bloom with edible seeds
- 12. Nature's aerators

- 14. Gardener's pushover
- 16. DIY Fertilizer
- 17. Daisies and marigolds
- 18. Water carrier

DOWN

- 1. Done with a shovel or spade
- Yield booster

- 5. Foliage
- 6. Nursery of sorts
- 7. Plot-tender
- 11. Where to spend a sunny day
- 12. Key component to irrigation
- 13. Digging tool
- 15. Season's yield

SCRAMBLE ANSWER

RULES: Use the colored squares in the puzzle to solve the word scramble above. Call your Rural Water System (See page 2 for contact information) or **enter online at www.sdarws.com/crossword.html** with the correct phrase by April 10, 2022 to be entered into the \$100 drawing.

Only one entry allowed per address/household. You must be a member of a participating rural water system to be eligible for the prize.

Your information will only be used to notify the winner, and will not be shared or sold.

Congratulations to Judy Anderson with Kingbrook Rural Water who had the correct phrase of "COLLECT MOMENTS NOT THINGS" for January 2022.

RURALWATER

ACROSS SOUTH DAKOTA

RURAL WATER AWARD WINNERS

The South Dakota Association of Rural Water Systems (SDARWS) held their Annual Technical Conference in Pierre this past January. Each year SDARWS recognizes outstanding individuals and organizations that have served the water and wastewater industry and the citizens of South Dakota. Below is a list of this year's winners.

RURAL WATER SYSTEM OF THE YEAR

- Mid-Dakota Rural Water System

WATER/WASTEWATER SYSTEM OF THE YEAR

- City of Delmont

MUNICIPAL OFFICE PERSON OF THE YEAR

- Sheila Gerhold, City of Castlewood

RURAL WATER OFFICE PERSON OF THE YEAR

- Megan Bergin, Randall Community Water District

RURAL WATER OPERATIONS SPECIALIST OF THE YEAR

- Dave Viet, TM Rural Water District

MUNICIPAL OPERATIONS SPECIALIST OF THE YEAR

- Victor Huber, City of Sioux Falls

RURAL WATER OPERATIONS SUPERVISOR OF THE YEAR

- Brandon Kinsley, West River/Lyman-Jones RWS

MUNICIPAL MANAGER OF THE YEAR

- Brad Mohror, City of Chamberlain

RURAL WATER MANAGER OF THE YEAR

- Terry Kaufman, Clark Rural Water System

ASSOCIATE MEMBER OF THE YEAR

- Hawkins

DONALD B. POSPISHIL MEMORIAL AWARD

- Terry Koupal, Randall Community Water District

FRIEND OF RURAL WATER

- Mark Mayer, SD DANR

CARROLL ANDERSON AWARD

- Lloyd Rave, Minnehaha Community Water Corp.

SPIRIT OF RURAL WATER

- Larry Wasland, Clark Rural Water
- Jesse Christianson, Brookings-Deuel RWS
- Guy Gronewold, Sioux Rural Water
- Bruce Jennings, DGR Engineering
- Andy Groos, Big Sioux Community Water
- Dan Carlson, Big Sioux Community Water
- Harold Haber, Brookings-Deuel Rural Water
- Dale Thompson, Kingbrook Rural Water
- Nick Jackson, SDARWS
- Jim Zeck, SDARWS


BEST TASTING WATER IN SOUTH DAKOTA

- City of Sioux Falls



















NOT PICTURED: **DAN CARLSON IIM ZECK**

































MID-DAKOTA SCHOLARSHIP APPLICATIONS DUE APRIL 1, 2022



Levery year for the last fourteen years, Mid-Dakota Rural Water System has presented scholarships to students attending a post-secondary school in South Dakota. This year will be no exception, and once again Mid-Dakota will be selecting four students to receive \$500 scholarships to be used in their continuing education. The students must be a child of someone who is a member of Mid-Dakota or a resident of a community that is a Mid-Dakota member. The application can be found below, online at www.mdrws.com, or at the Mid-Dakota office in Miller. Copies of the application have been sent to schools within the Mid-Dakota service area. The completed application must be accompanied by the most recent transcript from high school or college, a photo to be used for publicity purposes, and a 250-500 word essay about what rural water means to the applicant or the applicant's community.

Official Application - Please fill out completely:

Name:	Phone:	
Address:		
	State: Zip:	
Parent(s) Name(s):	Mid-Dakota Acct. #:	
If no Account number, please state which participa	iting community you are a member of:	
Grade point average: (Remember to a	attach a copy of transcript)	
College Applicant will be attending:(must be a post-secondary education facility in South L Career Applicant is pursuing: School Activities:	Dakota)	
Community Involvement:		

Please compose and attach a 250-500 word essay about the benefits of rural water or what Mid-Dakota has done for you or your community (title is of your choosing).

DEADLINE FOR THE APPLICATIONS TO BE IN THE MID-DAKOTA OFFICE IS 5:00 P.M. APRIL 1, 2022.

Send completed application, transcript, current photo and essay to:

Mid-Dakota Rural Water System, Inc. • Attn: Scholarship Committee • P.O. Box 318 • Miller, SD 57362-0318

All applicants will receive a letter letting them know whether or not they were chosen to receive a scholarship. A \$500 check will be sent to each of the successful applicants' schools at the beginning of their second semester at the post-secondary school of their choice located in South Dakota.

WATER CONSERVATION:

LAWN & GARDENING



In the spring/summer months, watering your yard can account for 50% of your total water use. Here are some ways to lower your water usage as well as your monthly bill. For more conservation tips, visit our website at mdrws.com.

- 1. Check the weather If it is going to rain, there is no need to water.
- Let your grass grow When the grass is longer, it absorbs more sunlight making your lawn thicker and stronger.
- Check your sprinkler Your sprinkler should only be watering your lawn, not the house or sidewalk.
- 4.Time of day Water in the morning or evening instead of the middle of the day.
- **5. Check for leaks** If your sprinkler or hose is leaking, it may be time to repair or replace.

MID-DAKOTA CALENDAR

The Mid-Dakota Rural Water System offices will be closed on the following dates:

May 30, 2022 – Memorial Day June 20, 2022 – Juneteenth

In case of an emergency, please call the office Toll Free at 1-800-439-3079, or call our After Hours answering service direct at 1-888-545-7440.



Rate Table Effective January 1, 2022

501 Residential 1-Unit

\$43.00 per month minimum bill \$5.15 per 1,000 gallons 1st 33,000 \$7.40 per 1,000 gallons over 33,000

502 Rural Household 2-Units

\$53.00 per month minimum bill \$5.15 per 1,000 gallons 1st 10,000 \$4.12 per 1,000 gallons next 56,000 \$7.40 Per 1,000 gallons over 66,000

504 Rural Household 4-Units

\$71.00 per month minimum bill \$5.15 per 1,000 gallons 1st 10,000 \$4.12 per 1,000 gallons next 122,000 \$7.40 per 1,000 gallons over 132,000

506 Rural Household 6-Units

\$88.00 per month minimum bill \$5.15 per 1,000 gallons 1st 10,000 \$4.12 per 1,000 gallons next 188,000 \$7.40 per 1,000 gallons over 198,000

511 Livestock

\$31.00 per month minimum bill \$4.12 per 1,000 gallons 1st 300,000 (per year) \$5.15 per 1,000 gallons 301,000 to 700,000 (per year) \$7.40 per 1,000 gallons over 700,000 (per year)

161, 162, 164, 165 Special Class I & II

\$16.40 per GPM per month minimum bill \$26.00 per GPM per month demand charge

\$0.57 per 1,000 gallons

163, 166 Special Class III

\$4.69 per Pers (equiv) per month minimum bill \$5.05 per Pers (equiv) per month demand charge \$0.57 per 1,000 gallons up to contract amount \$7.40 per 1,000 gallons over contract amount

1 Minimum & demand charges do not include any water. 2 Livestock (511) water allocations are annual use, not monthly. 3 "equivalent" population "person" = contract GPD ÷ 270

> After Hours or Emergencies Call Mid-Dakota TOLL FREE at: 1-800-439-3079



For online bill paying: www.mdrws.com







Mid-Dakota Rural Water System, Inc. 608 W. 14th Street | P.O. Box 318 Miller, South Dakota 57362-0318 www.mdrws.com • 605-853-3159

PRESORTED STANDARD US POSTAGE PAID PERMIT #32 MADISON, SD

WATER MATTERS Aquatic Invasive Species: Zebra Mussels

WHAT IS AN AQUATIC INVASIVE SPECIES?

Aquatic Invasive Species (AIS) are organisms that invade ecosystems outside of their natural or historic ranges. They are also known as exotic, non-native, or non-indigenous. They have spread outside of their ranges due to intentional or unintentional introductions. Ways they are spread include emptying aquariums into lakes or streams, by way of watercraft and sea planes, or by recreational activities like fishing, diving, and hunting.



AIS SPOTLIGHT: ZEBRA MUSSELS

The impacts of AIS vary greatly, depending on the organism. One of South Dakota's most harmful AIS is the Zebra Mussel. Zebra mussels were first discovered in 1988, in the Great Lakes. They were brought to the United States from Europe in the ballast water of ocean-going ships. They likely made their way to South Dakota as hitchhikers on recreational watercraft. Zebra mussels have caused considerable damage to native ecosystems around the country as well as to industries, such as power plants and water suppliers. Zebra mussels can filter a vast amount of water altering entire aquatic food webs. They also have the ability to attach themselves to hard surfaces such as rocks and swim rafts, thus impeding water recreation. They also smother native mollusks as well as wreak havoc on irrigation intakes and boat motors. Zebra mussels currently infest Lewis & Clark Lake and McCook Lake in South Dakota.

TO LEARN MORE ABOUT SOUTH
DAKOTA'S AQUATIC INVASIVE SPECIES
VISIT: SDLEASTWANTED.COM

3 WAYS YOU CAN HELP PREVENT THE SPREAD OF AIS!

- 1. DO NOT RELEASE YOUR AQUARIUM PETS INTO THE WILD
- 2. DO NOT MOVE WATER, ANIMALS, OR PLANTS FROM ONE WATER BODY TO ANOTHER
- 3. LEARN HOW TO IDENTIFY
 THE COMMON INVADERS
 AND REPORT ANY SIGHTING
 TO SD GFP AT 605-223-7660



BACK PAGE CONTENT PROVIDED BY:



132B Airport Avenue Brookings, SD 57006 605-688-6741 eastdakota.org